

BROOKLYN FIREPLACE

ASSEMBLY INSTRUCTIONS





BASE PREPARATION:

Brooklyn Fireplace Foundation (Sold Separately):

- 24-L x 24-W x 2-H 24 x 24 slabs (x4)

Aggregate Base Foundation:

- 6" deep
- 8" outside perimeter of base
- Compact sub-base soils to 95% of standard proctor
- Compact Aggregate base to 95% of standard proctor

Zoning Permits:

Before planning your projects, it is important to know zoning requirements and rules for excavating and building in your area. No matter the size of your project, please be sure to get the necessary permits before starting construction.

Know What's Below:

Whether you are planning to complete a project yourself or hire a professional; checking with appropriate contacts in your local area before any job can help to ensure smart digging. Homeowners often make assumptions about whether or not they should have their utility lines marked on their properties, but every job that requires digging also requires a call to appropriate contacts in your area.



31.5" x 51" PARTS LIST:

WEATHERED WALL (156 PCS) 4" x 8" x 12 - 22 CUT PCS		
CUT	QUANTITY	
8" x 11.5"	2	
8" x 4"	8	
8" x 6"	2	
8" x 8"	7	
4" x 4" x 12"	3	

FIREBRICK (24PC) 4.5" x 9" - 17 CUT PCS	
CUT	QUANTITY
4.5" x 3"	4
4.5" x 4"	7
4.5" x 6.5"	4
4.5" x 8.25"	2

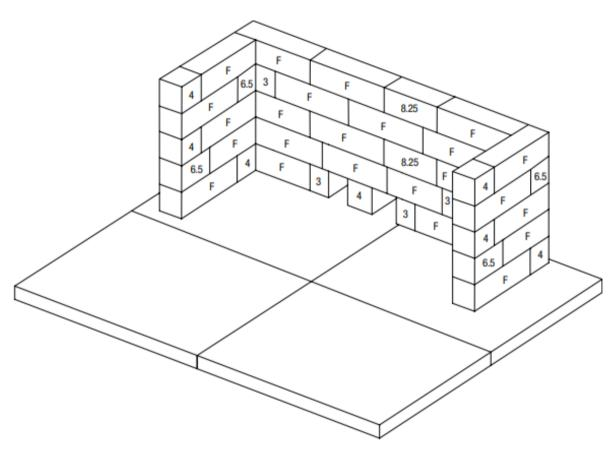


31.5" x 51" PARTS LIST CONTINUED:

FIREBRICK INSTALLATION INSTRUCTIONS	
# OF ROWS	FIREBRICK
1	4 PCS FULL 3 PCS 4"
2	5 PCS FULL 2 PCS 6.5"
3	5 PCS FULL 1 PCS 8.2"
4	5 PCS FUL2 PCS 6.5"
5	5 PCS FULL 1 PCS 8.2"

ADDITIONAL COMPONENTS	
DESCRIPTION	QUANTITY
12" x 12" Flue Liner	1
34" x 56" x 2.25" Mantel	1
34" x 36" 1.5" Mantel	1
24" x 24" 1.5" Pier Cap	1
Cauking Gun	1
Tubes of Adhesive	8
3" x 3" x 35.5" Fire Grate .25" Thick Angle Iron	1

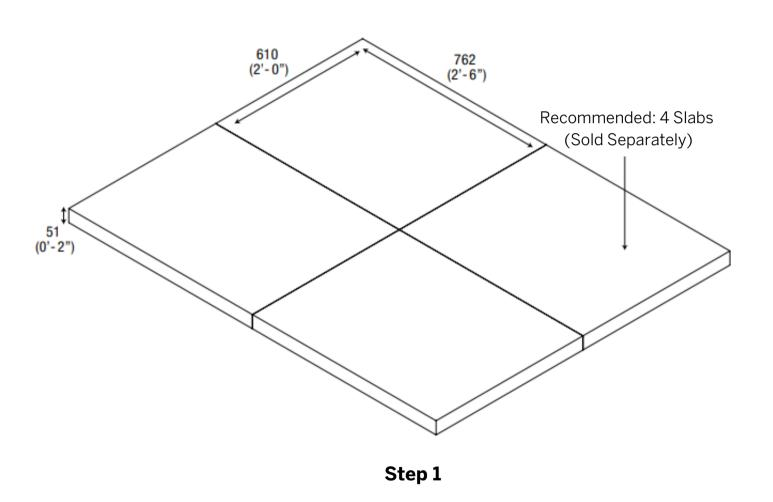
FIRE BRICK LAYOUT:

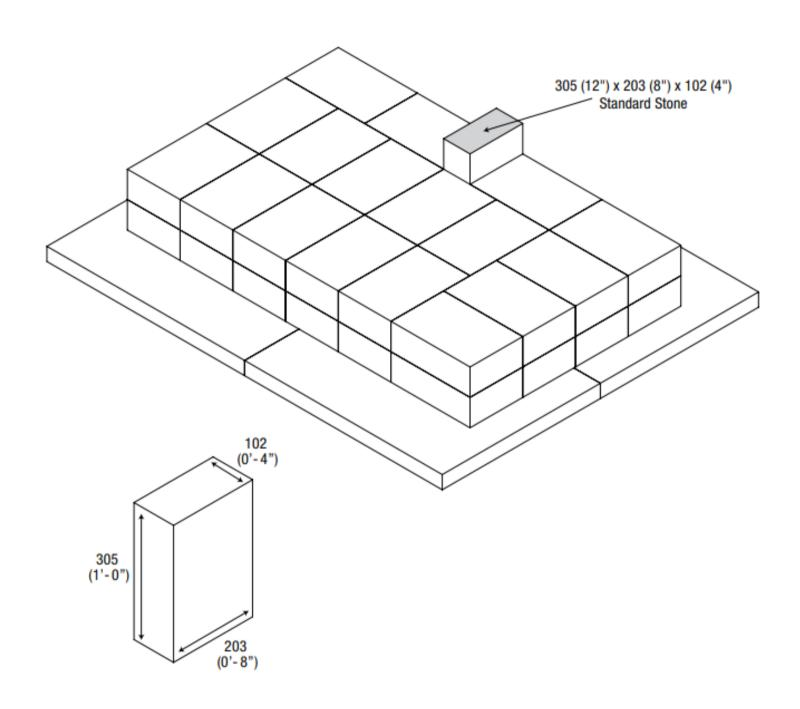


ALL FIREBRICK IS SUPPLIED AND CUT

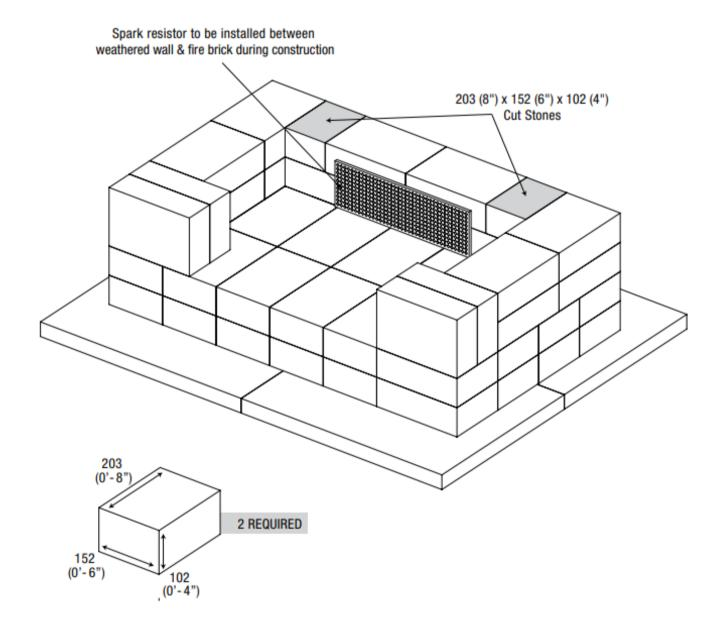
- F = Full Size Firebrick (9" x 2.5" x 4.5") (24 Units)
- 3 = Cut 3" Firebrick (3" x 2.5" x 4.5") (4 Units)
- 4 = Cut 4" Firebrick (4" x 2.5" x 4.5") (7 Units)

- **6.5** = Cut 6.5" Firebrick (6.5" x 2.5" x 4.5") (4 Units)
- 8.25 = Cut 8.25" Firebrick (8.25" x 2.5" x 4.5") (2 Units)

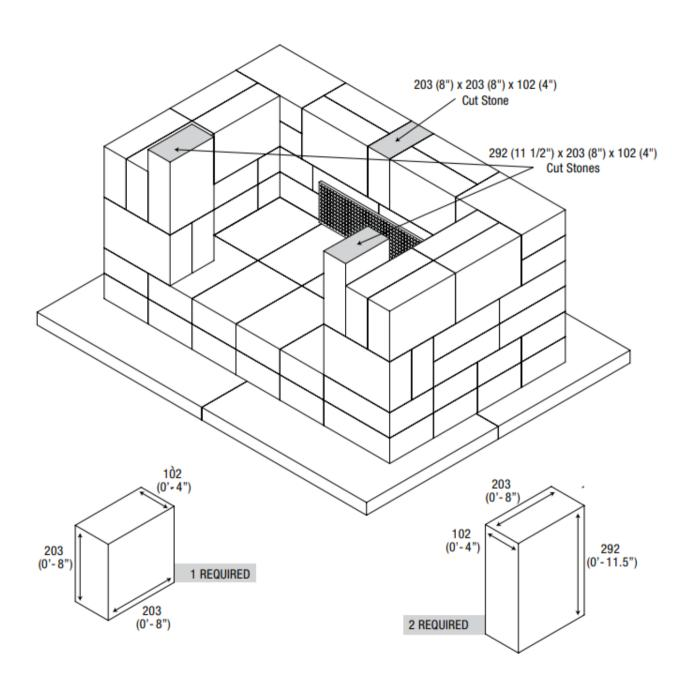




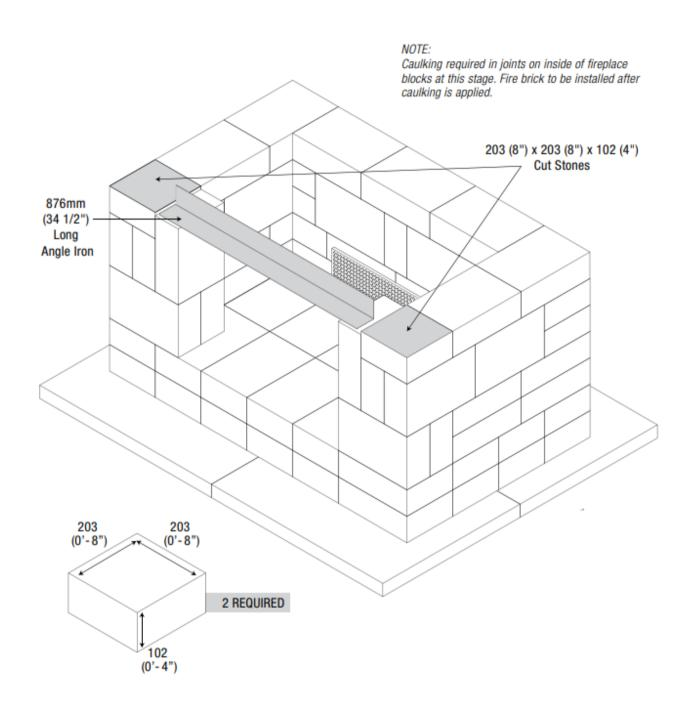
Step 2



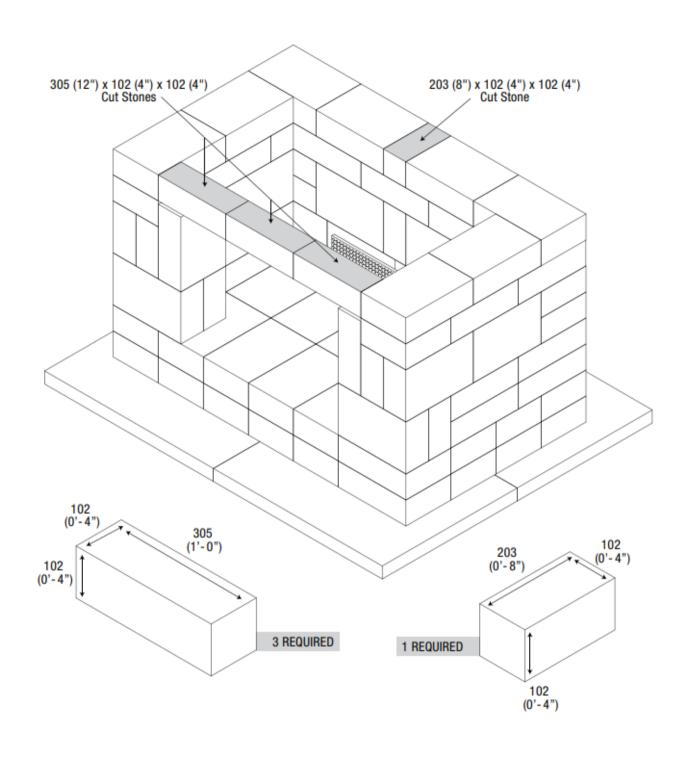
Step 3



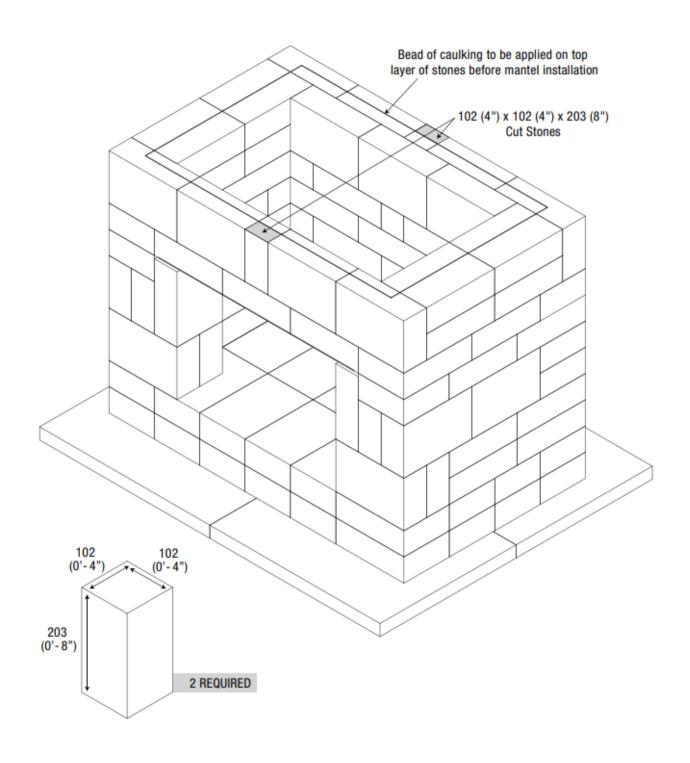
Step 4



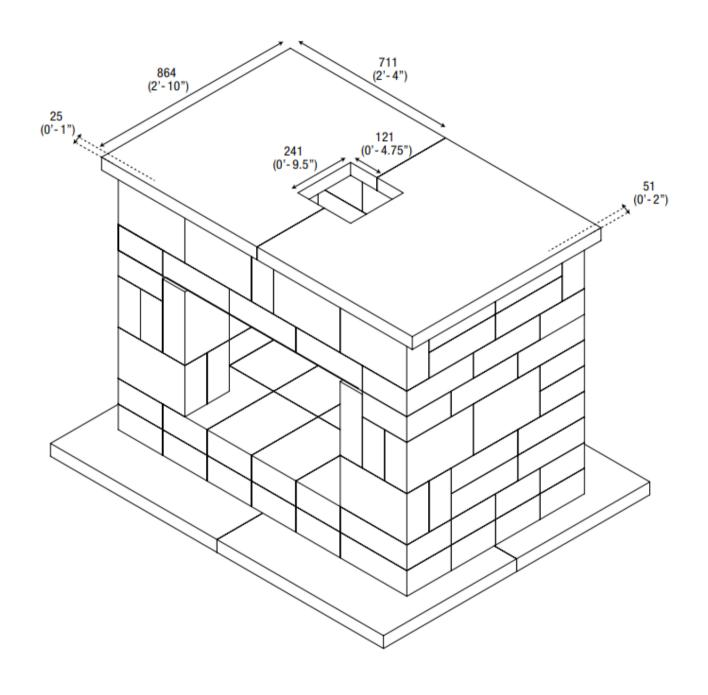
Step 5



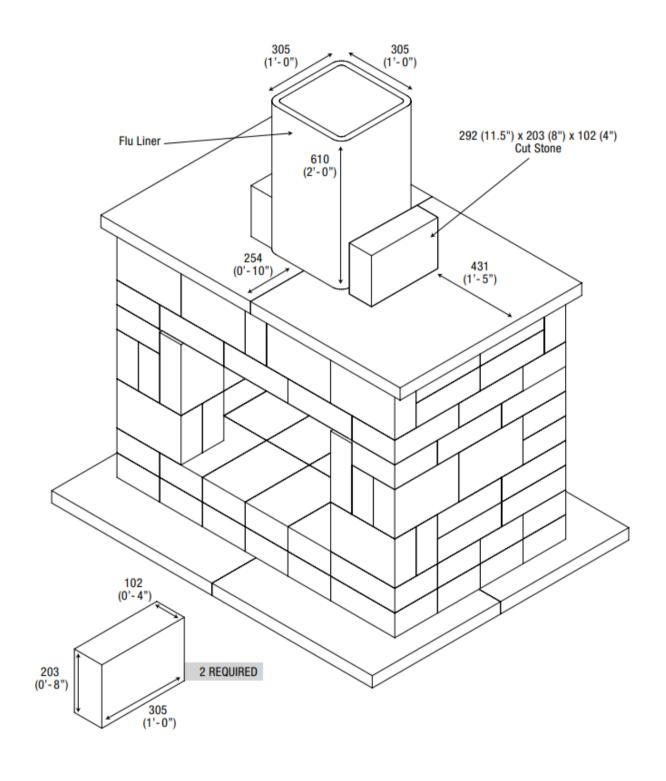
Step 6



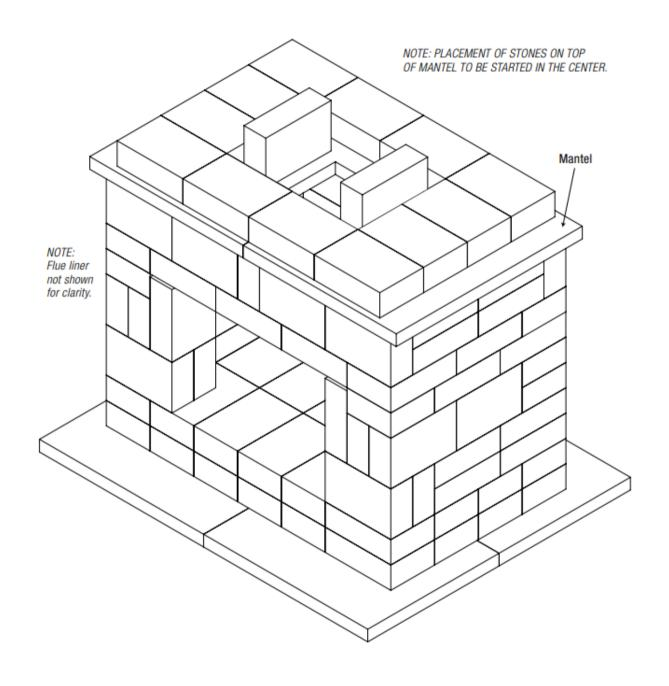
Step 7



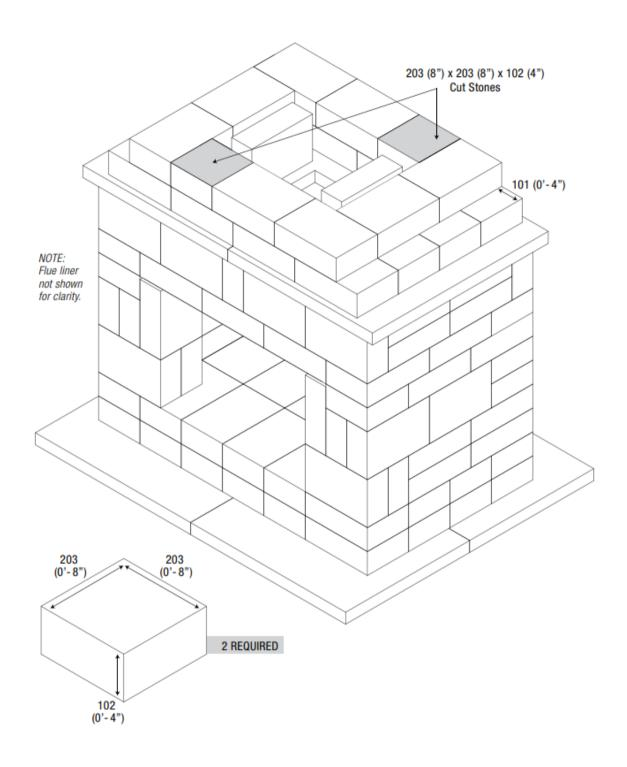
Step 8



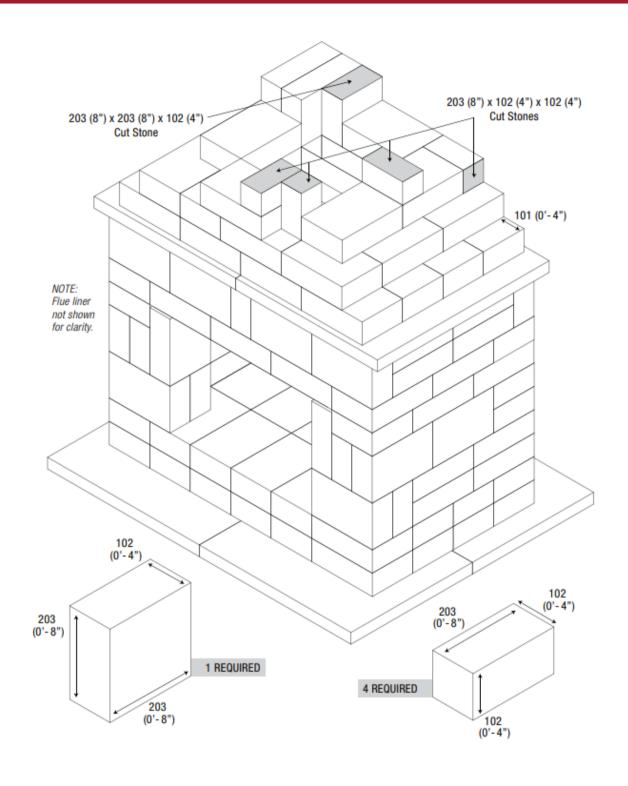
Step 9



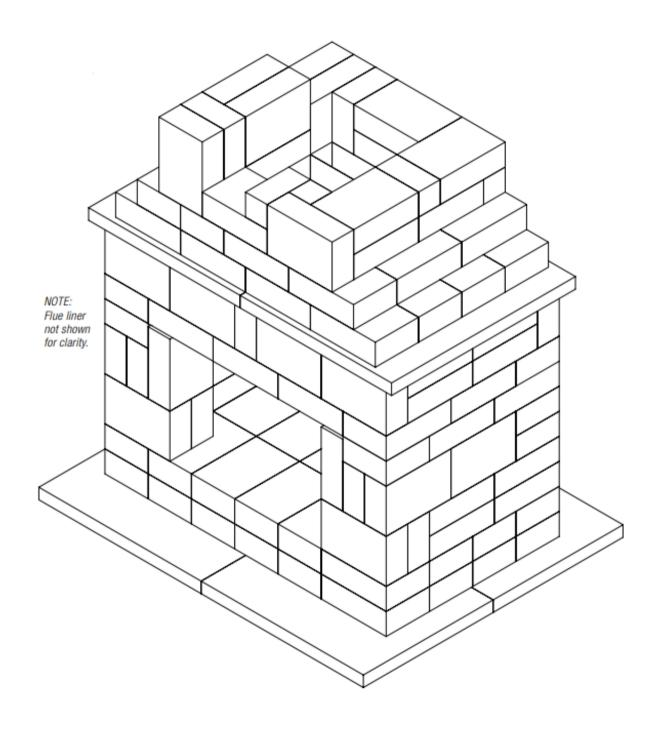
Step 10



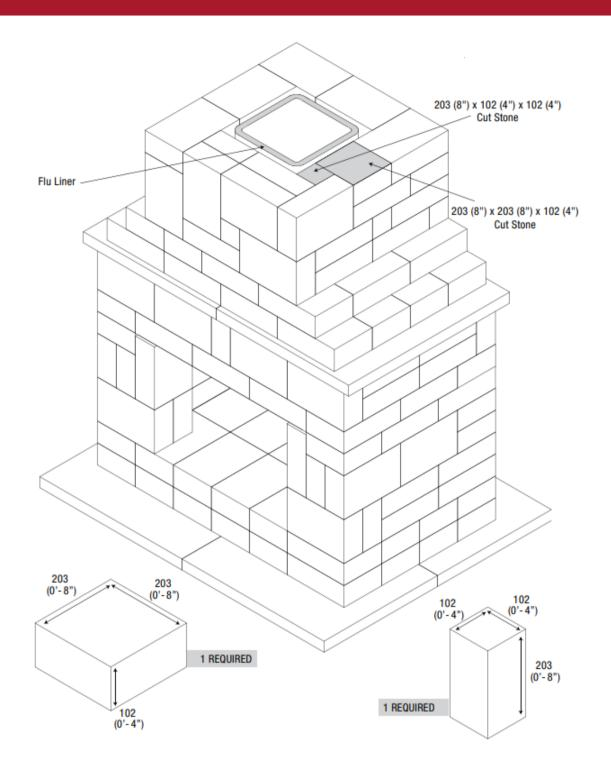
Step 11



Step 12

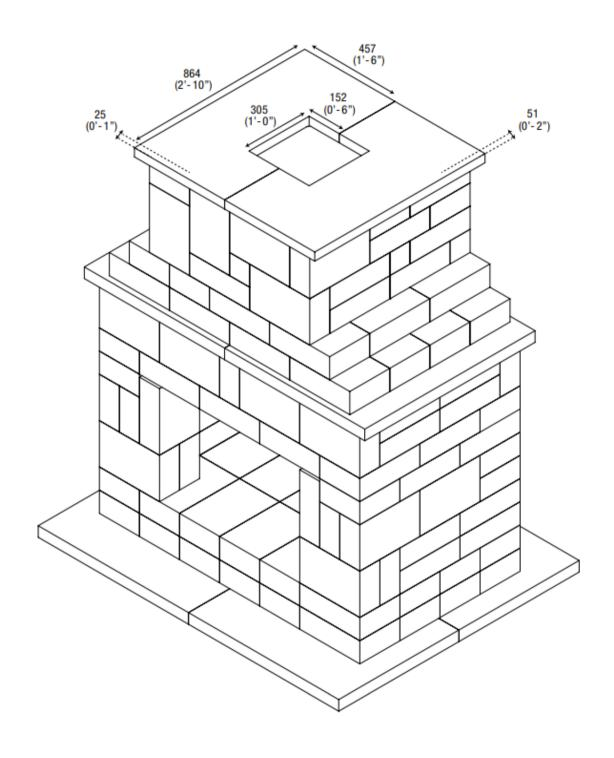


Step 13

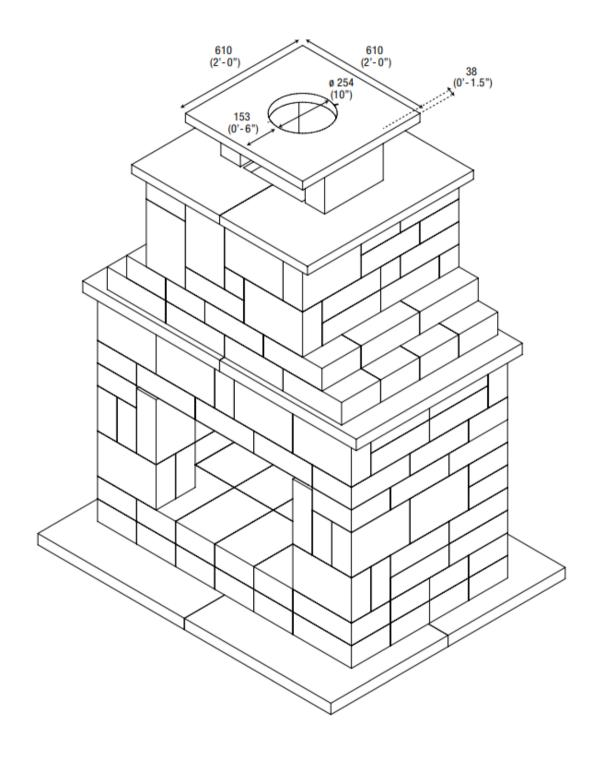


Step 14

NOTE: If you have purchased the Brooklyn Fireplace Extension, please go to Step 14A before proceeding.



Step 15



Step 16

CONTACT INFORMATION

Corporate Office

20 Clay Brick Way, PO Box 2130, Lantz, Nova Scotia B2S 3G4

Phone: 902-883-2201 | Fax: 902-883-1457

Email: salesinfo@shawbrick.ca

Website: shawbrick.ca

Retail Locations

DARTMOUTH

498 Windmill Road, Dartmouth, Nova Scotia B3A 1C6

Phone: 902-468-7429 | Fax: 902-468-7149

Email: dartmouth@shawbrick.ca

SYDNEY

11 Disco Street, Sydney, Nova Scotia B1P 6H4 Phone: 902-564-8228 | Fax: 902-564-0538

Email: sydney@shawbrick.ca

MONCTON

329 Collishaw Street, Moncton, New Brunswick E1C 9R2

Phone: 506-857-8886 | Fax: 506-857-4044

Email: moncton@shawbrick.ca

FREDERICTON

1205 Alison Boulevard, Fredericton, New Brunswick E3B 5A6

Phone: 506-453-9700 | Fax: 506-452-0980

Email: fredericton@shawbrick.ca

SAINT JOHN

350 Ashburn Road, Saint John, New Brunswick E2K 5B2

Phone: 506-634-7522 | Fax: 506-658-1023

Email: saintjohn@shawbrick.ca

Updated February 2023

